

We put a lot of time into saving and investing money for retirement, but we don't spend nearly as much effort developing a strategy for withdrawing those assets once we retire. However, developing a retirement strategy is similar to planning a mountain trek — how we get down from the peak is just as important as how we scale up it.

Once you stop earning a paycheck, asset growth may slow as you begin taking income. This is fine; it's what you've been working for your whole life. But it is important that you develop a plan to prudently draw down from that mountain of assets. Without a plan, you could withdraw too much, too soon, and run out of money during retirement.

This is a big part of retirement income planning: Choosing a reliable, methodical and flexible descent route. To do so, consider four questions that may influence the path you choose.

## $\begin{array}{c|c} \textbf{Question} \\ \textbf{No. 1} \end{array} \\ \textbf{How Long Should I Expect to Live?}$

On average, a man who reaches age 65 today can expect to live to age 84, while a woman can expect to live to 86 ½. Bear in mind that those are statistical averages. In reality, one out of three 65-year-olds today will live past age 90; one out of seven will live past age 95.1

For a woman, the odds of outliving her husband are strong. Not only can she expect to spend more years in retirement, but she must prepare for the fact that medical and long-term care bills for her or her husband could impact her future income.

An avalanche of expenses can devastate the financial security of a surviving spouse. This is one of many reasons why it's important to consider all types of financial vehicles, including insurance options, to help ensure that a nest egg isn't drained due to long-term care expenses or the death of one spouse.



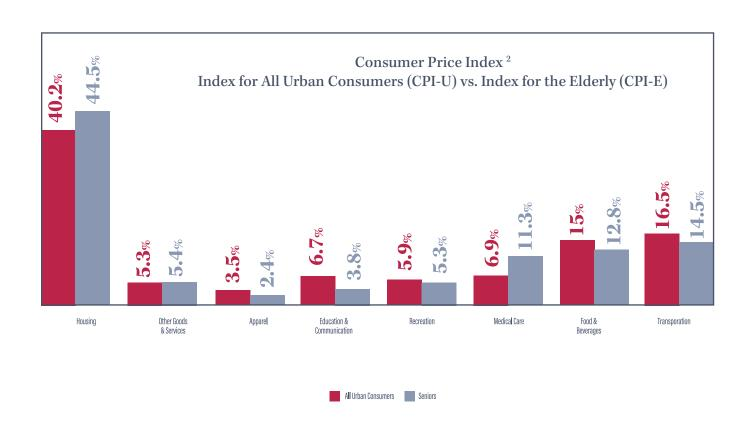
### Question No. 2

How Much Will the Cost of Living Increase During My Retirement?

Inflation can have a stronger impact on retirees compared with the rest of the population. That's because retirees tend to spend a higher percentage of their household budget in categories that experience higher inflation, such as medical and long-term care.

To help quantify the difference in cost-of-living expenses, the U.S. Bureau of Labor Statistics (BLS) periodically calculates an inflation index specifically for older adults, called the CPI-E. While the BLS has not updated the index since 2011, the accompanying chart illustrates how the relative weights for housing and medical expenses are higher for older adults, indicating that a larger percentage of retirement income is spent in these areas.

To help determine long-term cost-of-living increases in retirement, consider areas in which you are likely to spend more as you age.



# Question No. 3 When Should I Retire?

Obviously, the age at which you retire depends on several variables, including if you enjoy your job and want to work past traditional retirement age and whether your health or your employer gives you a choice in the matter. However, another factor that not everyone considers is what could be going on in the investment markets when you're nearing retirement.

This is important because you typically want to avoid retiring just after or during a market decline, as demonstrated in the following hindsight scenario.

In the first example (Table No. 1), Ted retired in 2000 with \$300,000 hypothetically invested in the S&P 500 with a plan to make 4% annual withdrawals.

Note that in the first three years of retirement, the stock market performed poorly — substantially reducing Ted's long-term annual income.

TABLE No. 1: Retired in 2000

Annual Period Ending	S&P 500 Index Return <sup>3</sup>	Market Value	Annual Withdrawal (4%)
12/31/2000	-10.14	\$269,580	\$10,783
12/31/2001	-13.04	\$225,050	\$9,002
12/31/2002	-23.37	\$165,557	\$6,622
12/31/2003	26.38	\$200,862	\$8,034
12/31/2004	8.99	\$210,163	\$8,407
12/31/2005	3.00	\$207,809	\$8,312
12/31/2006	13.62	\$226,668	\$9,067
12/31/2007	3.53	\$225,283	\$9,011
12/31/2008	-38.49	\$133,029	\$5,321
12/31/2009	23.45	\$157,655	\$6,306
12/31/2010	12.78	\$170,691	\$6,828
12/31/2011	0.00	\$163,863	\$6,555
12/31/2012	13.41	\$178,404	\$7,136
12/31/2013	29.60	\$221,963	\$8,879
12/31/2014	11.39	\$237,355	\$9,494
12/31/2015	-0.73	\$226,197	\$9,048
12/31/2016	9.54	\$237,865	\$9,515
12/31/2017	19.42	\$272,696	\$10,908
12/31/2018	-6.24	\$245,453	\$9,818

This is a hypothetical example for illustrative purposes only and should not be deemed a representation of past or future results and is no guarantee of return or future performance. This example does not represent any specific product or service. The S&P 500 is an American stock market index based on the market capitalizations of 500 large companies having common stock listed on the NYSE, NASDAQ or the Cboe BZX Exchange. It is not possible to directly invest in an index.

When deciding when to retire, a key factor is the ability to be flexible. If market performance is in a period of decline, it may be prudent to delay retirement until the market recovers so that your portfolio does not suffer from an initial negative sequence of returns.

See how this worked for Ted in the second scenario (Table No. 2), in which he delayed retirement until 2003, with that same \$300,000 hypothetically invested in the S&P 500 with a plan to make 4% annual withdrawals.

Note that by delaying retirement until 2003, Ted's portfolio experienced positive returns in the first few years — substantially increasing his annual income throughout retirement and, ultimately, nearly doubling his long-term account value.

Bear in mind, too, that by continuing to work a few more years, Ted also may have increased his level of income from Social Security benefits.


TABLE No. 2: Retired in 2003

Annual Period Ending	S&P 500 Index Return <sup>3</sup>	Market Value	Annual Withdrawal (4%)
12/31/2003	26.38	\$379,140	\$15,166
12/31/2004	8.99	\$396,696	\$15,868
12/31/2005	3.00	\$392,253	\$15,690
12/31/2006	13.62	\$427,850	\$17,114
12/31/2007	3.53	\$425,235	\$17,009
12/31/2008	-38.49	\$251,100	\$10,044
12/31/2009	23.45	\$297,583	\$11,903
12/31/2010	12.78	\$322,190	\$12,888
12/31/2011	0.00	\$309,302	\$12,372
12/31/2012	13.41	\$336,749	\$13,470
12/31/2013	29.60	\$418,969	\$16,759
12/31/2014	11.39	\$448,022	\$17,921
12/31/2015	-0.73	\$426,962	\$17,078
12/31/2016	9.54	\$448,986	\$17,959
12/31/2017	19.42	\$514,732	\$20,589
12/31/2018	-6.24	\$463,308	\$18,532

This is a hypothetical example for illustrative purposes only and should not be deemed a representation of past or future results and is no guarantee of return or future performance. This example does not represent any specific product or service. The S&P 500 is an American stock market index based on the market capitalizations of 500 large companies having common stock listed on the NYSE, NASDAQ or the Cboe BZX Exchange. It is not possible to directly invest in an index

## Question No. 4 Where Should I Place My Assets?





The previous hypothetical scenario is presented to illustrate the degree to which negative returns at the beginning of retirement can impact the long-term income a portfolio generates. It is in no way intended to be an investment recommendation, as a substantial equity allocation may be more aggressive than appropriate for many retirees. Therefore, the next question to consider for your downhill strategy is where to allocate your assets during retirement.

As a general rule, retirees should transition some portion of their portfolio to more conservative accounts to help protect assets from market loss. Because there are a variety of circumstances that should be considered, it's best to consult with an experienced financial professional to develop a tailored distribution plan. With that said, following are some general recommendations to help you develop a financial strategy designed to last throughout retirement.





- Determine how much income your portfolio needs to provide each year to supplement Social Security benefits and any other income sources.
- Allocate a portion of assets to a liquid account to help pay for periodic expenses (such as homeowner's insurance and property taxes) as well as an emergency fund.
- Consider whether it might be appropriate to continue investing a portion of your retirement portfolio

- for long-term growth opportunity to help offset the impact of inflation and the chances that you live a long time.
- Diversify equity investments to help minimize risk of loss.
- Be flexible with regard to your annual withdrawal rate; you may want to save excess money withdrawn in years when the market produces higher returns and reduce your withdrawal rate in down years using those prior savings to supplement your income.
- consider the value of repositioning a portion of your assets to an annuity to secure a guaranteed income stream for both you and your spouse's lifetime; this would protect your income needs should the investment market experience a prolonged decline.
- Consolidate assets as much as possible for ease of management, and automate required minimum distributions.









## How Will You Descend?

For most people, it can take 30 years or more to accumulate a mountain of savings. Bear in mind that with today's longer life expectancy, that savings may need to last 30 years or more on the other side of the peak. Your strategy for the descent should be slow and steady — the same way you accumulated those assets.

Climbers use a rope and pulley system to control how quickly they rappel down a mountain. Likewise, at retirement you need the right tools and a predetermined route to help protect assets and draw them down in a controlled yet flexible manner, with the ability to make course changes as necessary.

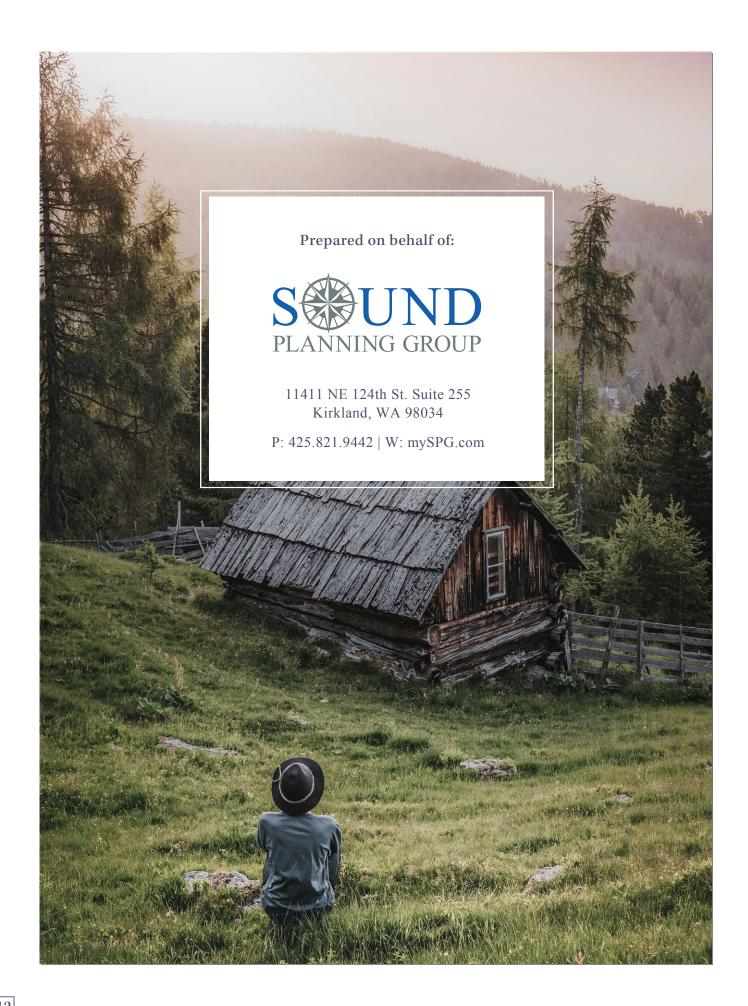
Accumulating enough money for retirement is just half the journey; the other half is making that money last as long as you do. Consult with a financial professional to map out a detailed plan to help you confidently descend the mountain.

<sup>&</sup>lt;sup>1</sup> Social Security Administration. "Benefits Planner: Life Expectancy." https://www.ssa.gov/planners/lifeexpectancy.html. Accessed July 5, 2019.

<sup>&</sup>lt;sup>2</sup>Bureau of Labor Statistics. March 2, 2012. "Consumer Price Index for the elderly." https://www.bls.gov/opub/ted/2012/ted\_20120302\_data.htm. Accessed July 5, 2019.

<sup>&</sup>lt;sup>3</sup> IStock1.com. 2019. "S&P 500 Index Yearly Returns." http://www.1stock1.com/1stock1\_141.htm. Accessed July 5, 2019.

<sup>4</sup> Ibid.



### **Sound Planning Group, Inc**

Sound Planning Group, Inc. is an independent insurance firm helping individuals create retirement strategies using a variety of insurance products to custom suit their needs and objectives.

SPG is not affiliated with or endorsed by the Social Security Administration, Medicare, the Security Exchange Commission (SEC), or any other government agency.

### **Recommendations or Advice**

The information contained herein is general in nature. It is provided for illustrative or informational purposes only, and should not be construed as advice. Consult with your legal, tax, or estate professional prior to making any financial decisions for your personal situation.

### **Periodic Changes**

Some information in this material changes periodically. While believed to be accurate, we do not warrant that product and service descriptions or other content or information provided herein is accurate, complete, reliable, current, or error-free and we do not endeavor to update the details contained after initial publication.

### Guarantees

All investment comes with risk including risk of loss. No investment strategy can guarantee a profit or protect against loss in periods of declining values. Any references to protection benefits or lifetime income refer only to fixed insurance products, not securities or investment products. Insurance and annuity product guarantees are backed by the financial strength and claims-paying ability of the issuing insurance company.

### **Rights Reserved**

All rights reserved. No part of this publication may be reproduced, distributed or transmitted in any form without the prior written permission of the publisher, except in the case of brief quotations embodied in reviews and certain other noncommercial uses permitted by copyright laws. For permission requests, write to or contact the publisher at the below address:

David M. Stryzewski 11411 NE 124th Street STE 255 Kirkland, WA 98034